


Church is more than just a building.

Even though we can't meet together, we can still learn, pray, worship, sing, dance and **celebrate** the love of God.

This pack contains craft ideas and activities that will help you to get messy at home!

We would **LOVE** to see what you create, so why not send us pictures of your creations.





This pack was created by:
Ella



Ideas for Outdoor Games

Usually, our July Messy Church would be a summer party. We're sad not to be able to hold our usual get together, but hope this pack will give you some ideas for holding your own summer party!


- 1. Hide and Seek

 If there aren't many of you, an adult could hide toys/teddies around the garden for the children to find.
- 2. Build an obstacle course

 For an extra challenge, why not try

 completing the obstacle course blindfolded,

 listening to an adult give you directions.
- 3. Egg and Spoon Race Who will be quicker? Children or the adults?



Recycled Skittles

What you'll need:

 Plastic bottles with their lids (between 5 and 10) that you would otherwise recycle

 Something to weigh the bottles (rice, lentils, dried beans, sand, etc.)

Tape

A ball

Materials to decorate



Instructions:

- Decorate your bottles
 Ideas stickers, paint, marker pens
- 2. Add some weight to each bottle (e.g. a handful of rice)
- 3. Put the lids on the bottles and tape shut
- 4. Arrange in a skittles formation
- 5. Stand several metres away and use the ball to try and knock them all down
- 6. Keep a running score and see who can get the most points!

The Lockdown Salon

Many people haven't been able to get their hair cut for months, leaving them with some crazy hairstyles!

It's your turn to see who can create the craziest hairstyle!

What you'll need:

- Paper / cardboard
- Pens






Instructions:

- 1. Draw a face
- 2. Cut out the face shape, with help from an adult if needed
- 3. Decorate as desired
- 4. Go out hunting for hairstyles! You could look around the house, in the garden, on a walk, anywhere!

Butterfly Collage

What you'll need:

- Paper
- Pen
- Coloured paper / old magazines
- Glue



Instructions:

- 1. Draw a simple butterfly outline
- 2. Rip up small pieces of coloured paper or old magazines
- 3. Stick pieces of paper onto the butterfly wings to make a colourful design!
- 4. Decorate as you wish



Nature Hunt

Can you find all of the items below?

Insect	Spider web	Animal footprint
Flower	Feather	Stone
Snail	Stick	Puddle
Leaf	Something yellow	Bird

Den Builder Challenge

Work together to build a den – here are some ideas.



You could build a den inside with boxes, chairs, tables, blankets, bed sheets - anything you like!

Or you could build a den outside!




Why not build a den for your favourite toys too?

Summer Word Search

G J S U Α S Ν R Α D X E Ι Т X \mathbf{E} F U L U C Η W C V P U G P S U V Α M E A R M Η D Α F P U L G Ν M W Т R P F G X \mathbf{Z} S \mathbf{Z} \mathbf{L} 0 \mathbf{E} G Α W R P Y C F D S Α S E R R R F Α L Ι Y В V Y G Ι K Η В \mathbf{E} Α U J G P N K C S \mathbf{E} V 0 L E Y M P L Q В C R Ι L G 0 Ι L G S Ι E 0 R D D D F W U Ι Ι Α Т L G W K Ι E P N \mathbf{Z} Η C P Α R T Y Y R Ν A W D U C S Ν 0 K K F Ι L \mathbf{E} \mathbf{Z} Ν X R Ι S C K Ν U \mathbf{E} Ι U T G G F R Т \mathbf{Z} C U B Т 0 G \mathbf{E} Т Η \mathbf{E} R A M Α S S F В F Η 0 M 0 X \mathbf{Z} Т \mathbf{B} Η U E

CELEBRATE	FUN	PARTY
CHURCH	GARDEN	PICNIC
EATING	HAPPY	SUMMER
EXPLORE	JESUS	TOGETHER
FAMILY	LOVE	WALKS

Hanham Methodist Church Colouring Page



Picnic Prayer

Thank you God for yummy meals
For fruit and bread and cheese
Thank you God for this great world
For trees and fields and bees
Thank you Lord for families
For laughter and for fun
Thank you now for this fine food
Please bless it to our tum!



Amen